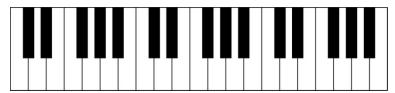


This Instructional guide is supplemental study content from <u>learncolorpiano.com</u>. You have permission to print, copy and share as many unaltered copies of this material as you wish. Please enjoy and allow it improve your learning progress.

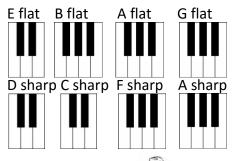
"The Fastest way to Learn The Keyboard Notes" Worksheet



Learn how to play piano & keyboard and sound like a professional. It's the fastest and easiest way to learn guaranteed. Find out more & learncolorpiano.com

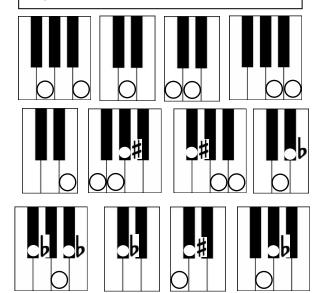
- 1 On the keyboard above, find all of the C's on the keyboard.
- 2 Find all of the F's.
- 3 Fill in the gaps between the C's and F's.
- 4 Fill in the gaps between the F's and C's.

Circle the correct note:

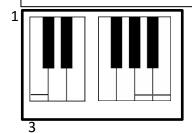


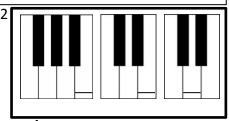


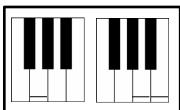
Enter the correct note to its respective key. Use a stopwatch or timer to measure your response time. If you can identify the notes in less than 30 seconds you have successfully learned the notes on the keyboard.

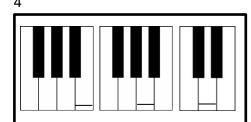


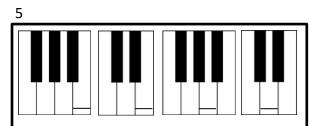
Write the correct note on keys that have lines. Each keyboard group will spell a word.

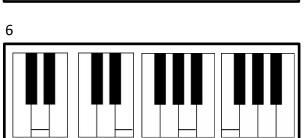












Q DEAF

ε

Answer key

J CAB

GAB

The Color Score Professional Chord Learning System is the fastest and easiest way to learn to play piano & keyboard. Guaranteed. Find out more at Learncolorpiano.com
The online tutorial is right here. New stuff is added every day so come by and get a free subscription to Color Notes the online magazine for learning to play piano in an easy and fun way using Color Score.